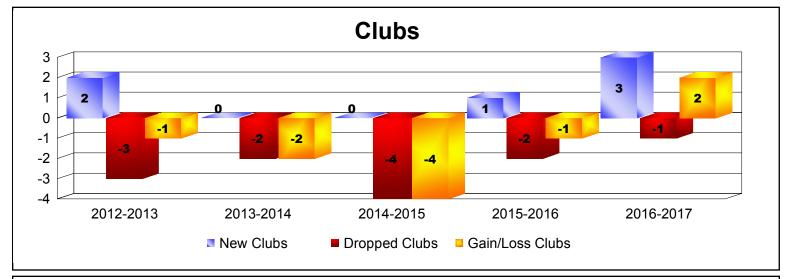
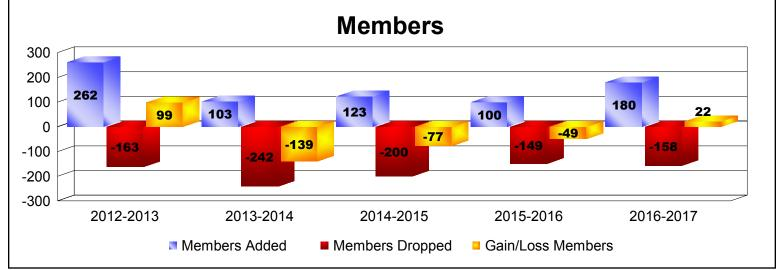
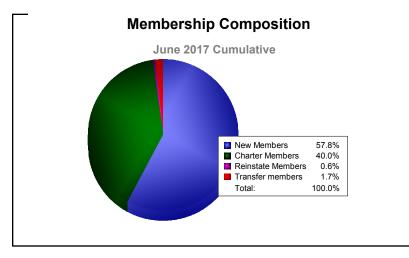
District 32 A

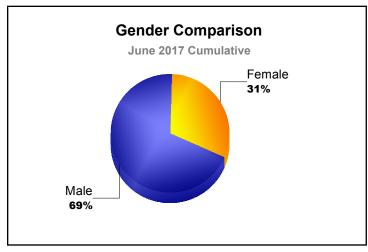
As of June 2017 Cumulative

Year	New Clubs	Dropped Clubs	Gain/ Loss Clubs	New Members	Charter Members	Reinstate Members	Transfer Members	Total Member Added	Total Members Dropped	Gain/ Loss Members
2012-2013	2	-3	-1	192	43	25	2	262	-163	99
2013-2014	0	-2	-2	84	5	4	10	103	-242	-139
2014-2015	0	-4	-4	101	0	21	1	123	-200	-77
2015-2016	1	-2	-1	67	22	1	10	100	-149	-49
2016-2017	3	-1	2	104	72	1	3	180	-158	22
Average	1	-2	-1	110	28	10	5	154	-182	-29









MBR0065 Page 1 of 1 7/21/2017 12:52:51PM